



# HARTFORD BED RANGE



## HF-136

#### **4 Section Manual Bed**

- Height Adjustable (Foot Operated)
- Backrest (Gas Spring Assisted)
- Knee Section (Gas Spring Assisted)
- Calf Section (By Ratchet Mechanism)
- Forward and Reverse Trendelenburg (Gas Spring Assisted)
- 125mm Central Locking Castors
- Integrated Safety Sides
- Removable ABS Head & Foot Boards.





## **HF-133**

#### 2 Section Manual Bed

- Fixed Height
- Backrest (Gas Spring Assisted)
- Forward and Reverse Trendelenburg (Gas Spring Assisted)
- 125mm Castors (2 x Individual Locking & 2 Free Swivel)
- Integrated Safety Sides
- Removable ABS Head & Foot Boards.



#### HF-135

#### 2 Section Manual Bed

- Height Adjustable (Foot Operated)
- Backrest (Gas Spring Assisted)
- Forward and Reverse Trendelenburg (Gas Spring Assisted)
- 125mm Central Locking Castors

- Integrated Safety Sides
- Removable ABS Head & Foot Boards.



## HF-134

#### **4 Section Manual Bed**

- Fixed Height
- Backrest (Gas Spring Assisted)
- Knee Section (Gas Spring Assisted)
- Calf Section (By Ratchet Mechanism)
- Forward and Reverse Trendelenburg (Gas Spring Assisted)
- 125mm Castors (2 x Individual Locking & 2 Free Swivel)
- Integrated Safety Sides
- Removable ABS Head & Foot Boards.



## HF-132

#### 4 Section Manual Bed

- Fixed Height
- Backrest (Gas Spring Assisted)
- Knee Section (Gas Spring Assisted)
- Calf Section (By Ratchet Mechanism)
- 125mm Castors (2 x Individual Locking & 2 Free Swivel)
- Integrated Safety Sides
- Removable ABS Head & Foot Boards.





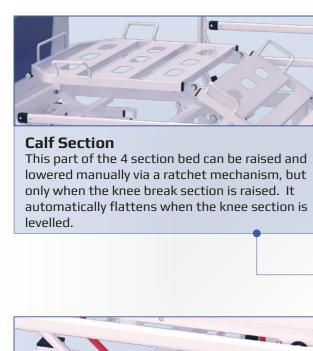


## HF-131

#### 2 Section Manual Bed

- Fixed Height
- Backrest (Gas Spring Assisted)
- 125mm Castors (2 x Individual Locking & 2 Free Swivel)
- Integrated Safety Sides
- Removable ABS Head & Foot Boards.







# Safety Sides

¾ length integrated collapsible safety sides are fitted to all beds. In full compliance with the requirements of the international standard EN 60601-2-52.



#### **Drainage Bag Hooks**

On all models of the HARTFORD bed, a rail is provided on each side of the mattress platform complete with hooks to hold a drainage bag.



## **Head/Foot Boards**

Lightweight ABS head and foot boards can be quickly and easily removed allowing access to the head and neck regions during general nursing and in the event of an emergency.



#### **Trendelenburg**

By gripping an ergonomically designed handle and pulling a release lever, the mattress platform can be tilted, with gas spring assistance, to any angle between +12° and -8°.



#### **Accessory Fittings**

Four sockets, two at each end of the bed, are provided to accommodate a lifting pole (head end only), IV poles and various traction and orthopaedic frames.



provided on most HARTFORD models at the foot end of the bed to allow linen to be conveniently stored whilst the bed is being changed.



# A 'pull out' linen maker is

Castors Castors can be fully locked by downward activation of



#### Backrest & **Knee-Break**

A handle on each side of the bed is provided to raise the gas spring assisted backrest and knee break.

## **Corner Bumpers**

Non-marking 100mm diameter rotating corner bumpers are standard on all HARTFORD models. They protrude sufficiently to ensure that the bed is protected when being transported through narrow doorways.

either brake pedal at the foot end of the bed. A steering lock can also be activated on one castor at the head end, making it easier to manoeuvre and steer the bed.

#### **Juvenile Bed Option**

The mattress platform for all Hartford bed models is constructed of sheet steel panels and are available in a juvenile size of 1800 x 760mm. All other bed features remain the same.



#### **Height Adjustment**

Adjustment of the height of the bed is achieved using a hydraulic foot pump. Pedals are located on each side of the bed which when repeatedly pressed effortlessly raise the bed. Lifting the pedal lowers the bed.

# **STANDARD FEATURES AND OPTIONS**

			BED N	10DEL		
	HF-136	HF-135	HF-134	HF-133	HF-132	HF-131
Juvenile Bed Size (1800 x 760mm)	0	0	0	0	0	0
125mm Central Locking Castors	~	<b>~</b>	0	0	_	-
150mm Central Locking Castors	0	0	0	0	_	-
125mm Swivel & Brake Castors	0	0	<b>~</b>	<b>~</b>	<b>~</b>	<b>~</b>
Pull Out Linen Maker	<b>~</b>	<b>~</b>	<b>~</b>	<b>~</b>	0	0
Bed Extension	0	0	0	0	0	0
Sheet Steel Slats for Mattress	<b>~</b>	<b>~</b>	<b>~</b>	<b>~</b>	<b>~</b>	<b>~</b>
Wire Mesh Mattress Platform	0	0	0	0	0	0
Urine Bag Holder	~	<b>~</b>	<b>~</b>	<b>~</b>	<b>~</b>	<b>~</b>
Colour - Grey White RAL 9002	~	<b>~</b>	<b>~</b>	<b>~</b>	<b>~</b>	~

Standard

Optional

Not Available

## **TECHNICAL SPECIFICATIONS**



HF-131	90kg
HF-132	98kg
HF-133	108kg
HF-134	116kg
HF-135	125kg
HF-136	133kg



Backrest Angle 0 - 70°

Knee Break Angle 0 - 35°

Trendelenburg Angle 0 - 12°

Reverse Trendelenburg 0 - 8°



Overall Dimensions	2145 x 1035mm
Mattress Platform (Adult)	2020 x 900mm
Mattress Platform (Juvenile)	1800 x 760mm
Variable Height Models	460 to 760mm
Fixed Height Models	680mm
Fixed Height Models  Adult Mattress (L x W)	680mm 2000 x 900mm

Safe Working Load 220kg

Maximum Patient Weight 180kg

# **ACCESSORIES**



HA-040 | Full Orthopaedic Frame


HA-050 | **Small Traction Frame** 



HA-021 | **2 Hook IV Pole** 



HA-020 | 4 Hook IV Pole



HA-010 | Lifting Pole

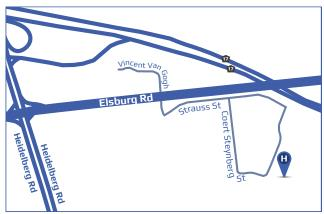


HA-100 | Oxygen Bottle Holder

Hospi-Furn reserves the right to change technical specifications without prior not







#### **Postal Address:**

Gauteng

**Physical Address:** 

P.O. Box 6920, Westwood, Gauteng, 1477

#### **Contact Details:**

Tel: 011 894 1600 Email: sales@hospi-furn.co.za Fax: 086 557 1577 Web: www.hospi-furn.co.za

23 Coert Steynberg St, Van Eck Business Park, Brakpan,

-26.261264, 28.332704